

High Productivity Cooking Electric Tilting Boiling Pan, 200lt, Wall mounted - Marine

ITEM #		
MODEL #		
NAME #		
SIS #		
AIA#		



587107 (PBOT20EWIO)

Electric tilting Boiling Pan 200lt, GuideYou panel, wall mounted - Marine

Short Form Specification

Item No.

AISI 304 stainless steel construction. Deep drawn vessel in AISI 316 stainless steel. Insulated and counterbalanced lid. Motorized tilting with variable speed control. Pan can be tilted beyond 90° to completely empty the food. Food is uniformly heated via the base and the side walls of the pan by an indirect heating system using integrally generated saturated steam at a maximum temperature of 125°C in a jacket with an automatic deaeration system. Safety valve avoids overpressure of the steam in the jacket. Safety thermostat protects against low water level in the double jacket. TOUCH control panel. SOFT function. Possibility to store recipes in single or multiphase cooking process, with different temperature settings. Built in temperature sensors for precise control of cooking process. IPX6 water resistant. Configuration: wall mounted.

Main Features

- Kettle is suitable to boil, steam, poach, braise or simmer all kinds of produce.
- Kettle is jacketed up to 134 mm from upper rim.
- Isolated upper well rim avoids risk of harm for the user
- Ergonomic vessel dimensions, with a large diameter and shallow depth facilitates stirring and gentle food handling.
- IPX6 water resistant.
- Edge of the large pouring lip can be equipped with a strainer (option).
- Motorized, variable pan tilting with "SOFT STOP". Tilting and pouring speeds can be precisely adjusted. Pan can be tilted over 90° to facilitate pouring and cleaning operations.
- Built in temperature sensor to precisely control the cooking process.
- USB connection to easily update the software, upload/download recipes and download HACCP data.
- Max pressure of inner jacket at 1.7 bar; minimum working pressure at 1 bar. Allows temperature control between 50 and 110°C.

Construction

- Cooking vessel in 1.4435 (AISI 316L) stainless steel featuring directional pouring lip. Doublejacket in 1.4404 (AISI 316L) stainless steel designed to operate at a pressure of 1.5 bar.
- External panelling and internal frame made of 1.4301 (AISI 304) stainless steel.
- Double-lined insulated lid in 1.4301 (AISI 304) stainless steel mounted on the cross beam of the unit, counterbalanced by a hinge that remains open in all positions.
- Safety valve avoids overpressure of the steam in the double jacket.
- Safety thermostat protects against low water level in the double jacket.
- Ergonomic and user friendly thanks to the high tilting position and the pouring lip design which allow to easily fill containers.
- Water mixing tap is available as optional accessory to make water filling and pan cleaning easier.
- Front-mounted inclined led "TOUCH" control panel with recessed deep drawn casing, features self-explanatory display functions which guide operator throughout the cooking process: simultaneous display of actual and set temperature as well as set cooking time and remaining cooking time; real time clock; "SOFT" control for gentle heating up for delicate food; 9 power simmering levels from gentle to heavy boiling; timer for deferred

APPROVAL:





High Productivity Cooking Electric Tilting Boiling Pan, 200lt, Wall mounted - Marine

start; e	error di	splay	for o	quick	trouble	-shootir	١a.

- Possibility to store recipes in single or multiphase cooking process, with different temperature
- Minimised presence of narrow gaps for easier cleaning of the sides to meet the highest hygiene
- Can be prearranged for energy optimisation or external surveillance systems (optional).
- 98% recyclable by weight; packaging material free of toxic substances.
- GuideYou Panel activated by the uservia settings to easily follow the multiphase recipes, granting a proper and controlled cooking and a better appliance optimization.

The system will provide maintenance reminders, in line with ESSENTIA program, helping the user to properly take care of the product, avoiding downtimes.

- Highly-visible and bright led TOUCH control panel features user-friendly icons and intuitive self-explanatory command options. Display visualizes:
 - Actual and set temperature
 - Set and remaining cooking time
 Pre-heating phase (if activated)

 - GuideYou Panel (if activated)
 - Deferred start
 - Soft Function to reach the target temperature smoothly
 - 9 Power Control levels from simmering to fierce
 - Pressure mode (in pressure models)
 - Stirrer ON/OFF settings (in round boiling models)
 - Error codes for quick trouble-shooting
 - Maintenance reminders

User Interface & Data Management

• Connectivity ready for real time access to connected appliances from remote and data monitoring (requires optional accessory - contact the Company for more details).

Included Accessories

• 1 of Rear closing kit for tilting units - PNC 912703 against wall - factory fitted

Optional Accessories

•	Strainer for 2001t round tilting boiling pans	PNC 910005	
•	Basket for 200lt round boiling pans (diam. 760mm)	PNC 910025	
•	Base plate for 200lt boiling pans	PNC 910035	
•	Measuring rod for 200lt tilting boiling pans	PNC 910046	
•	FOOD TAP STRAINER - PBOT	PNC 911966	
•	C-board (length 1400mm) for tilting units - factory fitted	PNC 912186	
•	Automatic water filling (hot and cold) for tilting units - to be ordered with water mixer - factory fitted	PNC 912735	
•	Kit energy optimization and potential free contact - factory fitted	PNC 912737	

Mainswitch 60A, 10mm² - factory fitted Spray gup for tilling units - gaginst wall	PNC 912774 PNC 912775	
 Spray gun for tilting units - against wall (height 400mm) - factory fitted 	PNC 912775	_
 Food tap 2" for tilting boiling pans (PBOT) - factory fitted 	PNC 912779	
 Emergency stop button - factory fitted 	PNC 912784	
 Mixing tap with drip stop, two knobs, 685mm height, 600mm swivelling depth for PBOT/PFET - factory fitted 	PNC 913556	
 Connectivity kit for ProThermetic Boiling and Braising Pans ECAP - factory fitted 	PNC 913577	

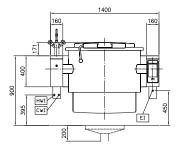




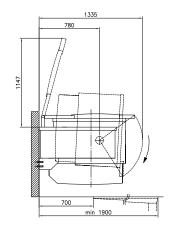
High Productivity Cooking Electric Tilting Boiling Pan, 2001t, Wall mounted - Marine



Front



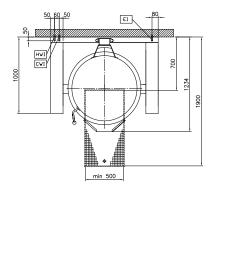
Side



CWII = Cold Water inlet 1 (cleaning)

Electrical inlet (power) HWI Hot water inlet

Top



Electric

Supply voltage:

587107 (PBOT20EWIO) 440 V/3 ph/50/60 Hz

Total Watts: 30.2 kW Also available with 400 V/3 ph/50 Hz

Installation:

Type of installation: Wall mounted

Key Information:

Configuration: Round; Tilling Working Temperature MIN: 50 °C 110 °C Working Temperature MAX: Vessel (round) diameter: 800 mm Vessel (round) depth: 490 mm External dimensions, Width: 1400 mm External dimensions, Depth: 1000 mm External dimensions, Height: 400 mm Net weight: 360 kg Net vessel useful capacity: 200 It Tilling mechanism: **Automatic** Double jacketed lid: Heating type: Indirect

